

# 22-23 Climate Survey for Students

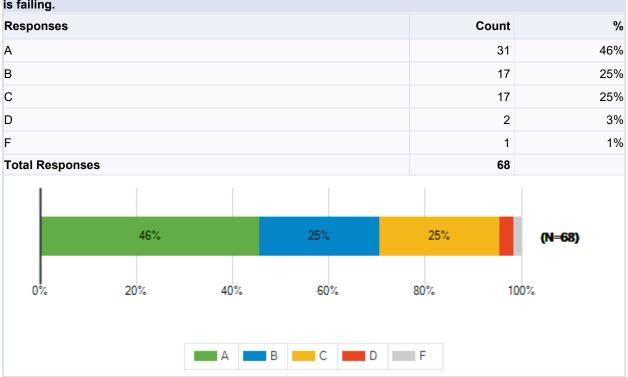
**Survey Results** 

#### **Meyer Elementary**

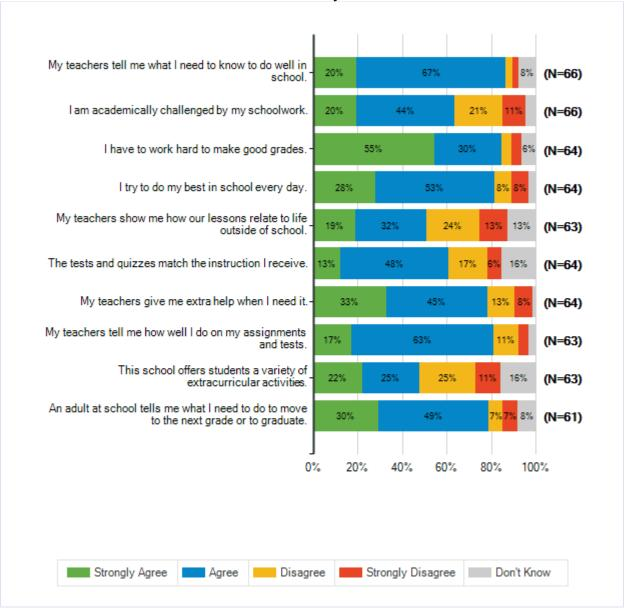
Lamar Consolidated ISD February 1 - March 21, 2023



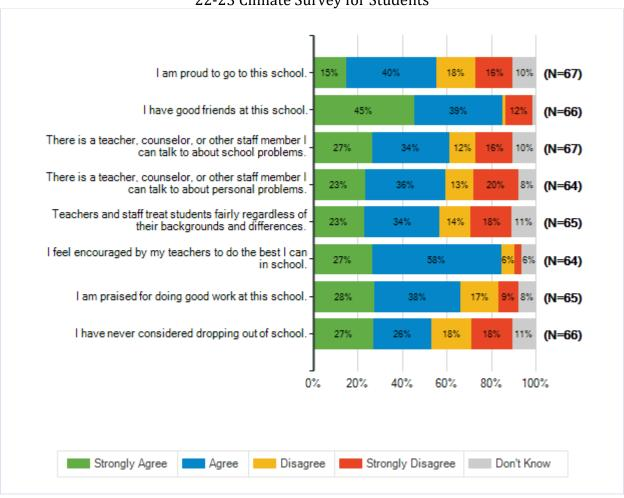
Students receive grades of A, B, C, D or F to report the quality of their work. What grade would you give the overall quality of the education at your school? On this scale, A represents outstanding, C is average and F is failing.



	bsp						
Ho	w strongly do you agree or d	lisagree wit	h each of th	ne following sta	atements?		
		Strongly Agree	Agree	Disagree	Strongly Disagree	Don't Know	Total Responses
	My teachers tell me what I	13	44	2	2	5	
(a)	need to know to do well in school.	20%	67%	3%	3%	8%	66
	I am academically challenged	13	29	14	7	3	
(b)	by my schoolwork.	20%	44%	21%	11%	5%	66
	I have to walk hand to make	35	19	3	3	4	
(c)	I have to work hard to make good grades.	55%	30%	5%	5%	6%	64
	I tru to do mu boot in cobool	18	34	5	5	2	
(d)	I try to do my best in school every day.	28%	53%	8%	8%	3%	64
	My teachers show me how	12	20	15	8	8	
(e)	our lessons relate to life outside of school.	19%	32%	24%	13%	13%	63
	The tests and quizzes match	8	31	11	4	10	
(f)	the instruction I receive.	13%	48%	17%	6%	16%	64
	Musta a have sive was avere	21	29	8	5	1	
(g)	My teachers give me extra help when I need it.	33%	45%	13%	8%	2%	64
	My teachers tell me how well	11	40	7	3	2	
(h)	I do on my assignments and tests.	17%	63%	11%	5%	3%	63
	This school offers students a	14	16	16	7	10	
(i)	variety of extracurricular activities.	22%	25%	25%	11%	16%	63
	An adult at school tells me	18	30	4	4	5	
(j)	what I need to do to move to the next grade or to graduate.	30%	49%	7%	7%	8%	61



&n	bsp						
Но	w strongly do you agree or d	lisagree wit	h each of th	e following st	atements?		
		Strongly Agree	Agree	Disagree	Strongly Disagree	Don't Know	Total Responses
	I am musual to us to this	10	27	12	11	7	
(a)	I am proud to go to this school.	15%	40%	18%	16%	10%	67
	I have good friends at this	30	26	1	8	1	
(b)	school.	45%	39%	2%	12%	2%	66
	There is a teacher, counselor.	18	23	8	11	7	
(c)	or other staff member I can talk to about school problems.	27%	34%	12%	16%	10%	67
	There is a teacher, counselor,	15	23	8	13	5	
(d)	or other staff member I can talk to about personal problems.	23%	36%	13%	20%	8%	64
	Teachers and staff treat	15	22	9	12	7	
(e)	students fairly regardless of their backgrounds and differences.	23%	34%	14%	18%	11%	65
	I feel encouraged by my	17	37	4	2	4	
(f)	teachers to do the best I can in school.	27%	58%	6%	3%	6%	64
		18	25	11	6	5	
(g)	I am praised for doing good work at this school.	28%	38%	17%	9%	8%	65
	I have never considered	18	17	12	12	7	
(h)	I have never considered dropping out of school.	27%	26%	18%	18%	11%	66

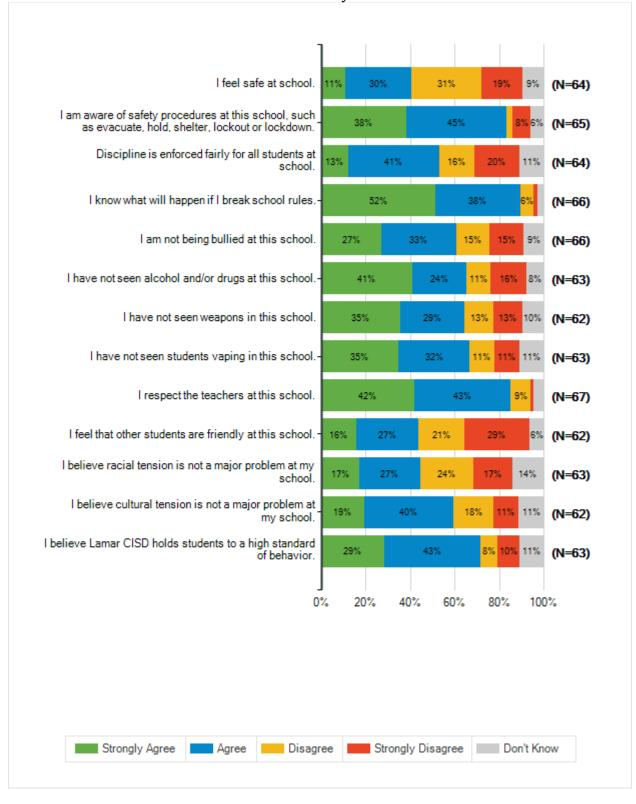


	nbsp		h	- <b>£</b> -11			
Ho	ow strongly do you agree or d	lisagree wit Strongly Agree	Agree	e following st	Strongly Disagree	Don't Know	Total Response
	I receive support that	11	31	9	6	11	
(a)	addresses my individual needs.	16%	46%	13%	9%	16%	68
	I receive the support I need to	23	26	7	4	5	
b)	prepare for the next grade level/life after high school.	35%	40%	11%	6%	8%	65
		18	29	11	6	3	
(c)	My teacher(s) is/are available when needed.	27%	43%	16%	9%	4%	67
		7	29	10	12	9	
(d)	I adapt to changes easily.	10%	43%	15%	18%	13%	67
		8	22	18	15	3	
(e)	I handle frustrations well.	12%	33%	27%	23%	5%	66
	I can complete all my	11	25	14	9	6	
(f)	assignments in a timely manner.	17%	38%	22%	14%	9%	65
	I receive support that addres	ses my indiv	idual needs	16%	46% 13	% <mark>9%</mark> 16% (	(N=68)
	I receive the support I ne grade le	ed to prepare evel/life after	for the next high school.	35%	40%	11% <mark>6%</mark> 8%	(N=65)
	My teacher(s) is/are	e available w	hen needed	27%	43%	16% 9%	(N=67)
	I	adapt to cha	nges easily	10% 43%	15%	18% 13%	(N=67)
		l handle frust	rations well	12% 33%	27%	23%	(N=66)
	I can complete all my assign	ments in a tim	nely manner	17% 3	8% 22%	14% 9%	(N=65)
			0%	6 20%	40% 60%	80% 100%	<b>'</b>
	Strongly Agree	Agree	Disagre	ee Stror	ngly Disagree	Don't Knov	v

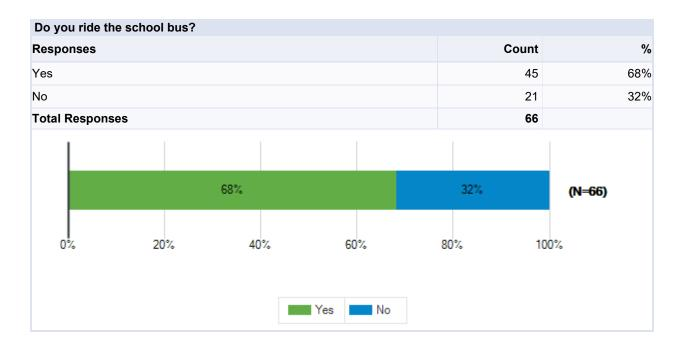
&r	nbsp						
Нс	ow strongly do you agree or d	lisagree with	each of the	following sta	tements?		
		Strongly Agree	Agree	Disagree	Strongly Disagree	Don't Know	Total Responses
	A principal, teacher, guidance counselor, or college &	0	0	0	0	0	
(a)	career facilitator has given me advice on how to apply for scholarships.	0%	0%	0%	0%	0%	0
	A principal, teacher, guidance counselor, or college & career facilitator has given	0	0	0	0	0	
(b)		0%	0%	0%	0%	0%	0
	A principal, teacher, guidance counselor, or college &	0	0	0	0	0	
(c)	career facilitator has explored post-high school career and education paths with me.	0%	0%	0%	0%	0%	0
	TI	here were n	o response	es to this qu	estion.		

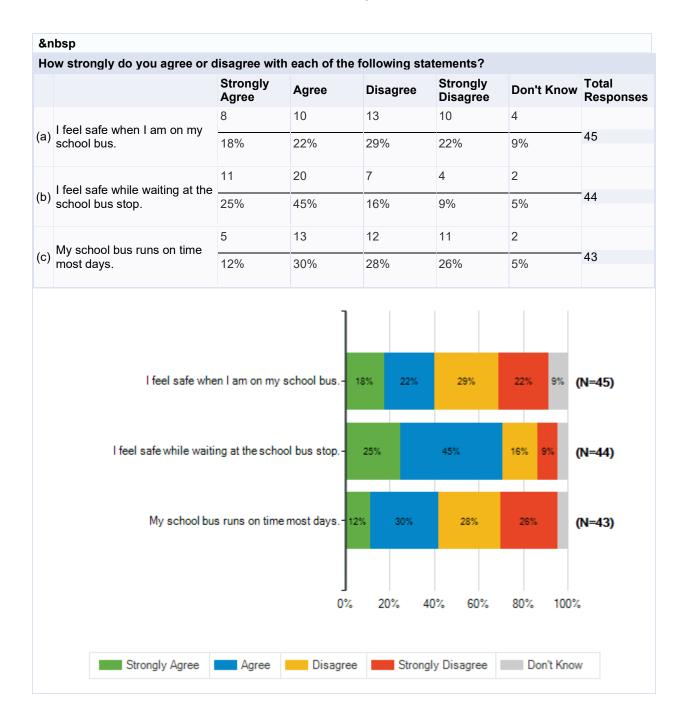
	w strongly do you agree or c	lisagree wit	h each of th	e following s	tatements?		
		Strongly Agree	Agree	Disagree	Strongly Disagree	Don't Know	Total Responses
		36	20	6	3	1	
a)	My parents/guardians ask me about my day at school.	55%	30%	9%	5%	2%	66
	My parents/guardians	13	25	16	6	7	
o)	participate in school activities with me.	19%	37%	24%	9%	10%	67
	My parents/guardians	15	22	12	5	10	
2)	communicate with my teachers about how I am doing in school.	23%	34%	19%	8%	16%	64
	My paranta/guardiana ar	27	25	3	9	3	
d)	other family members help me with my homework if I ask.	40%	37%	4%	13%	4%	67
	My parents/guardians ask me	e about my da	ay at school	55%	30	1% 9% (	(N=66)
	My parents/guardians ask me	e about my da	ay at school	55%	30	9% (	(N=66)
	My parents/guardians ask me My parents/guardians parti		ool activities				
					30 37% 24'		(N=66) (N=67)
	My parents/guardians parti	cipate in scho	ool activities with me.			% 9% 10% (	
	My parents/guardians partion  My parents/guardians commabout l	cipate in scho unicate with how I am doir family memb	ool activities with me. T my teachers ng in school. T eers help me	19%	37% 24	% 9% 10% ( 6 8% 16% (	(N=67)
	My parents/guardians partion  My parents/guardians commabout l	cipate in scho unicate with how I am doir	ool activities with me. T my teachers ng in school. T eers help me	19%	37% 24° 34% 199	% 9% 10% ( 6 8% 16% (	(N=67) (N=64)
	My parents/guardians partion  My parents/guardians commabout l	cipate in scho unicate with how I am doir family memb	my teachers ng in school. ers help me work if I ask.	19%	37% 24° 34% 199 37%	% 9% 10% ( 6 8% 16% (	(N=67) (N=64) (N=67)
	My parents/guardians partion  My parents/guardians commabout l	cipate in scho unicate with how I am doir family memb	ool activities with me. T my teachers ng in school. T eers help me	19%	37% 24° 34% 199	% 9% 10% ( 6 8% 16% (	(N=67) (N=64) (N=67)

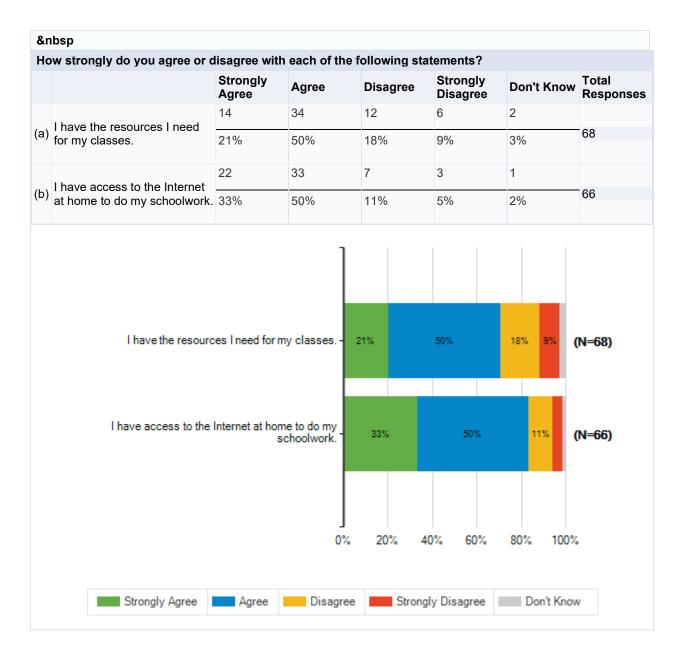
	bsp w strongly do you agree or di	oogroo with	a aaah af th	o following of	tomonto?		
по	w strongly do you agree or di	Strongly Agree	Agree	Disagree	Strongly Disagree	Don't Know	Total Responses
		7	19	20	12	6	-
(a)	I feel safe at school.	11%	30%	31%	19%	9%	64
	I am aware of safety procedures at this school,	25	29	2	5	4	
(b)	such as evacuate, hold, shelter, lockout or lockdown.	38%	45%	3%	8%	6%	65
		8	26	10	13	7	
(c)	Discipline is enforced fairly for all students at school.	13%	41%	16%	20%	11%	64
	I kananan iki	34	25	4	1	2	
(d)	I know what will happen if I break school rules.	52%	38%	6%	2%	3%	66
	Lam not being builted at this	18	22	10	10	6	
(e)	I am not being bullied at this school.	27%	33%	15%	15%	9%	66
	I have not seen alcohol	26	15	7	10	5	
(f)	and/or drugs at this school.	41%	24%	11%	16%	8%	63
	I have not seen weapons in	22	18	8	8	6	
(g)	this school.	35%	29%	13%	13%	10%	62
	I have not seen students	22	20	7	7	7	
(h)	vaping in this school.	35%	32%	11%	11%	11%	63
	I respect the teachers at this	28	29	6	1	3	
(i)	I respect the teachers at this school.	42%	43%	9%	1%	4%	67
		10	17	13	18	4	
(j)	I feel that other students are friendly at this school.	16%	27%	21%	29%	6%	62
	I believe racial tension is not	11	17	15	11	9	
(k)	a major problem at my school.	17%	27%	24%	17%	14%	63
	I believe cultural tension is	12	25	11	7	7	
(I)	not a major problem at my school.	19%	40%	18%	11%	11%	62
	I believe Lamar CISD holds	18	27	5	6	7	
(m)	students to a high standard of behavior.	29%	43%	8%	10%	11%	63

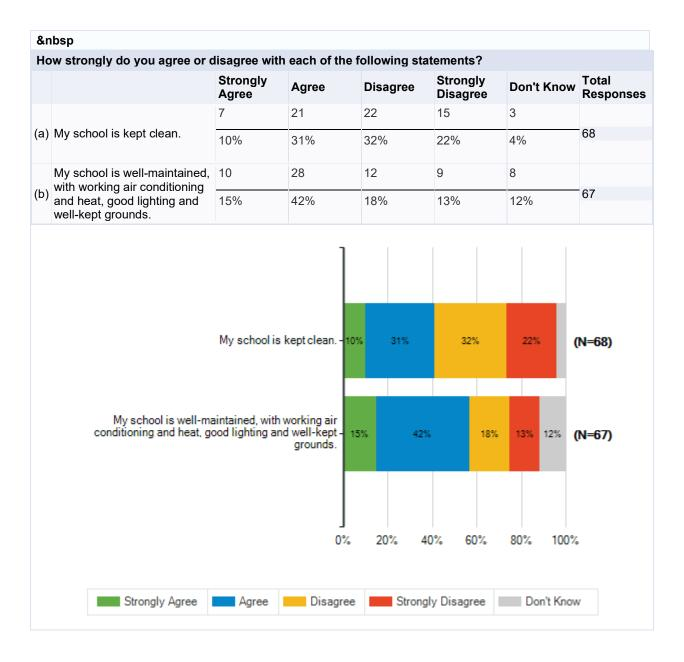


ullyi	_	Strongly	_		Strongly		Total
		Agree	Agree	Disagree	Disagree	Don't Know	Responses
tho	tell a teacher or other adult at someone is bullying me,	15	26	11	4	9	
) tha	at person will do something help.	23%	40%	17%	6%	14%	65
Stu	udents here make it clear	9	23	14	12	5	
tha	at bullying is not tolerated.	14%	37%	22%	19%	8%	63
To	anchara bara maka it alaar	22	29	3	7	2	
	eachers here make it clear at bullying is not tolerated.	35%	46%	5%	11%	3%	63
	If I tell a teacher or oth bullying me, that person v			23%	40% 1	<mark>7% 6%</mark> 14% <b>(</b>	N=65)
		will do someti	ning to help.	23% 14% 37%	40% 1		N=65) N=63)
	bullying me, that person v	will do someti	ning to help. Thing to help.				•
	bullying me, that person v	vill do sometl	ning to help. This is not tolerated.			19% 8% (	•
	bullying me, that person v Students here make it	vill do sometl	llying is not tolerated.	14% 37%	22%	19% 8% (	N=63)
	bullying me, that person v Students here make it	vill do sometl	llying is not tolerated.	37% 35%	22%	19% 8% (	N=63) N=63)



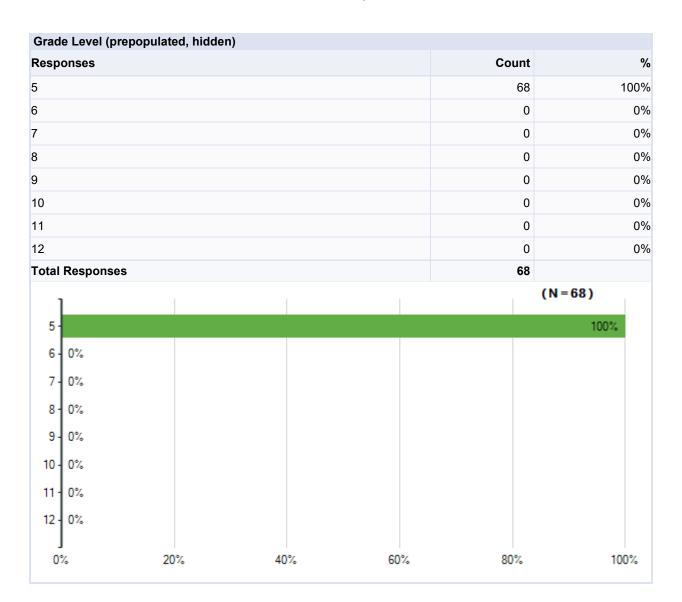


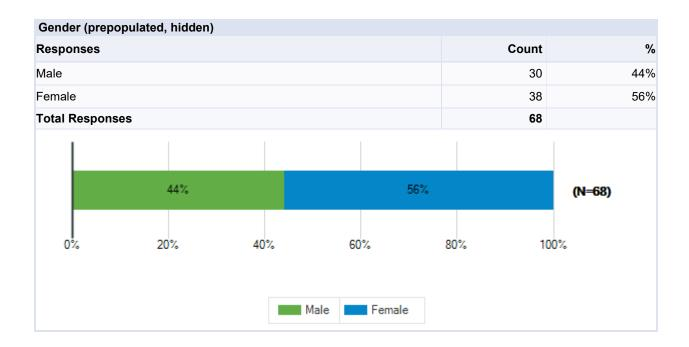


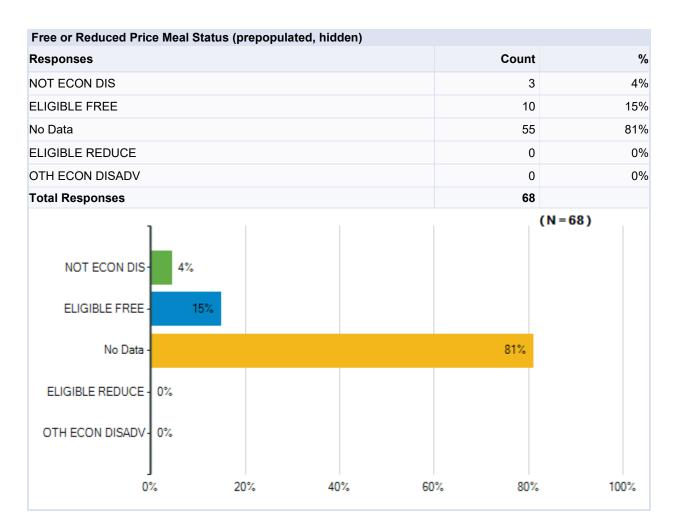


#### **Overall Perceptions of Equity** Thinking about Lamar CISD, how strongly do you agree or disagree with each of the following statements? **Strongly** Strongly **Total** Agree Disagree **Don't Know** Agree Disagree Responses 29 18 4 4 12 All students have equitable (a) access and opportunity to 67 27% 6% 18% 43% 6% succeed. 7 12 30 1 17 The district distributes (b) resources equitably to all 67 18% 45% 10% 1% 25% schools in the district. The campus equitably 13 27 7 1 20 represents students and (c) families of diverse 68 19% 40% 10% 1% 29% backgrounds. 11 22 1 24 (d) Curriculum materials are culturally diverse. 67 16% 33% 13% 1% 36% All students have equitable access and opportunity to 27% 43% 18% (N=67)succeed. The district distributes resources equitably to all 45% 25% (N=67)schools in the district. The campus equitably represents students and families 29% (N=68)of diverse backgrounds. Curriculum materials are culturally diverse. 33% 13% 36% (N=67)0% 20% 40% 60% 80% 100% Strongly Agree Agree Disagree Strongly Disagree Don't Know

#### **Culture and Climate** Thinking about your school, how strongly do you agree or disagree with each of the following statements? Strongly Strongly Total Agree Disagree **Don't Know** Agree Disagree Responses 26 32 4 0 6 School leaders and staff at (a) my school are welcoming to 68 38% 47% 6% 0% 9% families of all cultures. School leaders and staff at 25 24 5 0 13 my school are welcoming to 67 families of all economic 37% 36% 7% 0% 19% backgrounds. School leaders and staff at 29 25 2 2 9 my school are welcoming to (c) families of all 67 43% 37% 3% 3% 13% races/ethnicities. 28 27 3 1 8 School leaders and staff at (d) my school are welcoming to 67 42% 40% 4% 1% 12% families of all religions. 2 School leaders and staff at 28 24 9 my school are welcoming to families who speak 67 42% 36% 6% 3% 13% languages other than English. School leaders and staff at my school are welcoming to 38% 47% (N=68)families of all cultures. School leaders and staff at my school are welcoming to 37% 19% (N=67)families of all economic backgrounds. School leaders and staff at my school are welcoming to 43% 37% 13% (N=67)families of all races/ethnicities. School leaders and staff at my school are welcoming to 42% 40% 12% (N=67)families of all religions. School leaders and staff at my school are welcoming to 42% (N=67)families who speak languages other than English. 0% 20% 40% 60% 80% 100% Strongly Agree Agree Disagree Strongly Disagree



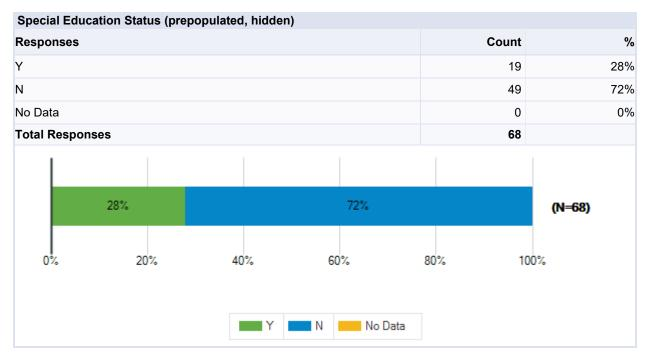


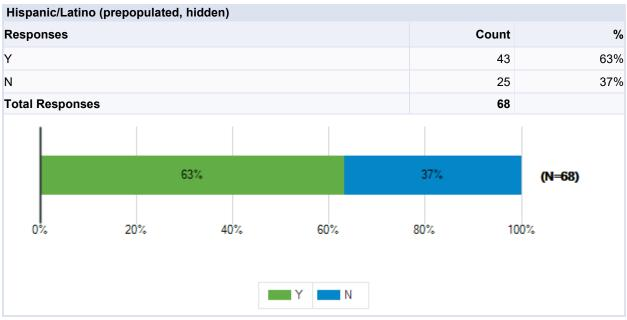


Language Spoken at Home(prepopulated, hidden) Responses	Count	%
AFRIKAANS	0	0%
AKAN	0	0%
ALBANIAN, TOSK	0	0%
AMHARIC	0	0%
ARABIC	0	0%
BALINESE		0%
	0	
BENGALI	0	0%
BOSNIAN	0	0%
BURMESE	0	0%
CAMBODIAN	0	0%
CANTONESE	0	0%
CEBUANO	0	0%
CHAOCHOW/TEOCHIU	0	0%
CHINESE	0	0%
CROATIAN	0	0%
CROW	0	0%
CZECH	0	0%
EFIK	0	0%
ENGLISH	47	69%
ESKIMO	0	0%
ESTONIAN	0	0%
ETHIOPIC	0	0%
EWE	0	0%
FARSI	1	1%
FINNISH	0	0%
FRENCH	0	0%
FUKIEN/HOKKIEN	0	0%
GERMAN	0	0%
GUJARATI	0	0%
HAINANESE	0	0%
HAITIAN-CREOLE	0	0%
HAKKA	0	0%
HAUSA	0	0%
HEBREW	0	0%
HINDI	0	0%
HUNGARIAN	0	0%
IBO/IGBO	0	0%
ILONGGO		0%

22 25 diffiate but vey for betweenes		
INDONESIAN	0	0%
ITALIAN	0	0%
JAPANESE	0	0%
KACHE	0	0%
KONKANI	0	0%
KOREAN	0	0%
KRIO	0	0%
KURDISH	0	0%
LAOTIAN	0	0%
LINGALA	0	0%
LITHUANIAN	0	0%
LUGANDA	0	0%
MALAY	0	0%
MALAYALAM	0	0%
MANDARIN	0	0%
MANDE	0	0%
MARATHI	0	0%
NATIVE AMERICAN LANGUAGES	0	0%
NEPALI	0	0%
NORWEGIAN	0	0%
No Data	0	0%
ORIYA	0	0%
OTHER LANGUAGES	2	3%
PANJABI	0	0%
PASHTO	0	0%
PILIPINO	0	0%
POLISH	0	0%
PORTUGUESE	0	0%
RUSSIAN	0	0%
SAMOAN	0	0%
SERBIAN	0	0%
SHANGHAI	0	0%
SHONA	0	0%
SIKKIMESE	0	0%
SINDHI	0	0%
SINHALESE	0	0%
SOMALI	0	0%
SOTHO	0	0%
SPANISH	16	24%
SWAHILI	0	0%
SWEDISH	0	0%

TAIWANESE/FORMOSAN/MIN NAN	0	0%
TAMIL	0	0%
TELUGU	0	0%
THAI	0	0%
TIBETAN	0	0%
TIGRINYA	0	0%
TIWA	0	0%
TURKISH	0	0%
UKRAINIAN	0	0%
URDU	1	1%
VIETNAMESE	0	0%
YORUBA	1	1%
Total Responses	68	





White       39       57°         Asian       2       3°         American Indian or Alaskan Native       3       4°         Black or African American       23       34°	Race/Ethnicity (prepopulated, hidden)		
Asian  Asian  American Indian or Alaskan Native  Black or African American  Asian  American Indian or Other Pacific Islander  Total Responses  (N = 68)   American Indian or Alaskan Native  Black or African American  American Indian or Alaskan Native  Black or African American	Responses	Coun	t %
American Indian or Alaskan Native  Black or African American  Native Hawaiian or Other Pacific Islander  Total Responses  (N = 68)  Asian  American Indian or Alaskan Native  Black or African American  Black or African American	White	39	57%
Black or African American  Native Hawaiian or Other Pacific Islander  Total Responses  (N = 68)  White  Asian  American Indian or Alaskan Native  Black or African American  Black or African American	Asian	2	2 3%
Native Hawaiian or Other Pacific Islander  Total Responses  (N = 68)  Asian - 3%  American Indian or Alaskan Native - 4%  Black or African American - 34%	American Indian or Alaskan Native		3 4%
Total Responses  (N = 68)  Asian-3%  American Indian or Alaskan Native-Black or African American-34%	Black or African American	23	34%
Mhite - 57%  Asian - 3%  American Indian or Alaskan Native - 4%  Black or African American - 34%	Native Hawaiian or Other Pacific Islander	•	1 1%
White - 57%  Asian - 3%  American Indian or Alaskan Native - 4%  Black or African American - 34%	Total Responses	68	3
	Asian - 3%  American Indian or Alaskan Native - 4%  Black or African American -		(N = 68)

